

Wednesday, August 23, 2017

FX Themes/Strategy/Trading Ideas

- Amid light headlines and flows, slightly firmer UST yields saw the majors retreating against the USD on Tuesday, with EZ/US equities also chalking up notable gains. This improvement in risk appetite also undermined the JPY, including on the crosses. The greenback meanwhile also caught a partial tailwind on a report that the US administration was making some progress in discussions on tax reform.
- With a slightly softer August German ZEW and apprehension towards potential further jawboning against the EUR by the ECB, the EUR-USD was kept off the boil with the pair testing briefly below 1.1750. Demonstrating the fragility of GBP prospects, GBP-USD also succumbed lower despite supportive data points from the August CBI and June retail sales numbers.
- The ECB's Draghi is scheduled for 0700 GMT today with all eyes on any possible rhetoric regarding balance sheet tapering or the strength of the EUR. Meanwhile, the Fed's Kaplan is due to speak at 1705 GMT. On the data front, look to the slew of global PMIs for macro-related distractions today while July US new home sales are also due (1400 GMT).
- Overall, global markets may continue to remain on the sidelines heading into the Jackson Hole symposium. A positive global equity backdrop meanwhile may temper any undue USD resilience against the cyclicals/Asia.
- With our US Macro Surprise Indices (3M and 6M basis) having gone into negative territory and Fed rate hike prospects towards the year-end still suspect, investor confidence towards the USD is expected to remain fragile. Coupled with potential for further negative political baggage from the White House and a Fed that is expected to be gradualist and cautious with respect to its balance sheet taper, we see potential scope for the USD-JPY to continue to edge lower in the coming weeks. To express this view, we undertake a 2M 1X1.5 USD-JPY put spread (spot ref: 109.31; strikes 109.00, 106.04) costing an implied +0.57% of notional.

Asian FX

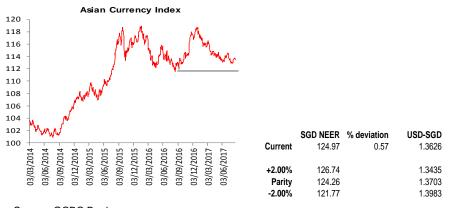
• In Asia, the tail risk emerged as **Bank Indonesia** surprised with a 25bps cut (first cut since October 2016) to its benchmark rate to 4.50% on Tuesday, with the central bank citing softer inflation (and credit creation) numbers, as well as a benign projected Fed rate hike trajectory.

Treasury Research & Strategy

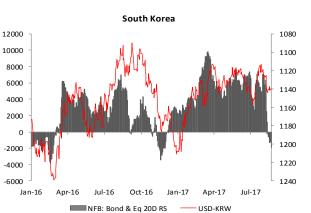
Emmanuel Ng +65 6530 4073 ngcyemmanuel@ocbc.com



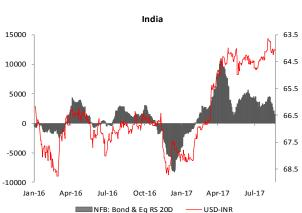
- On the net portfolio inflow front in Asia, the KRW and the TWD remain under negative pressure on reported outflows while the IDR has also witnessed net outflows in recent sessions. Elsewhere, net inflow momentum continues to moderate for the INR, THB, and MYR, although flows remain supportive of the PHP. With this metric less than constructive, Asian FX resilience may be slightly impinged, especially with the **RBI** and **Bank Indonesia** having cut rates this month.
- Overall, with the **FXSI (FX Sentiment Index**) ticking higher within Riskneutral territory on Tuesday, with the **ACI (Asian Currency Index)** may be slightly range bound intra-day, pulled in contrasting directions by soft inflows, a resilient dollar, but positive equities.
- SGD NEER: In Singapore, July CPI numbers are due 0500 GMT and in the interim, the SGD NEER is relatively unchanged on the day at around +0.57% above its perceived parity (1.3703), demonstrating slight reluctance the upside for the USD-SGD. For today, expect the NEER to remain in the vicinity of +0.50% (1.3635) if not slightly lower (+0.4% at 1.3649), with risks towards 1.3650 if USD resilience continues to prevail in Asia.

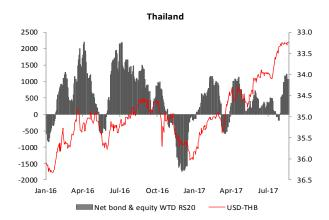


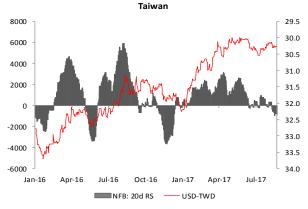




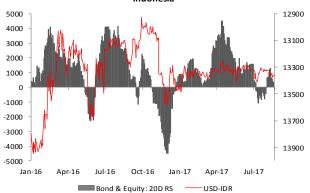


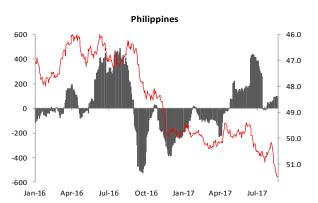


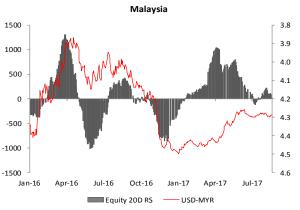




Indonesia

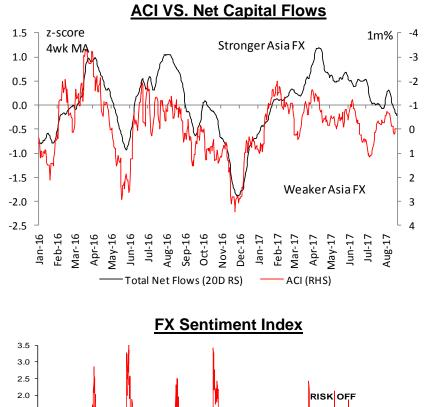


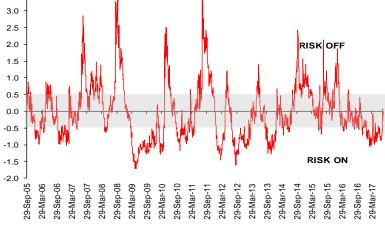










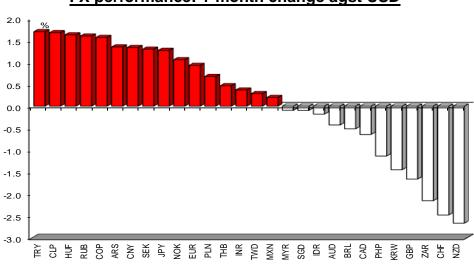


				1	M Co	orrela	ation	Matr	<u>'ix</u>			
Security	DXY	USGG10	CNY	SPX	MSELCA	CRY	JPY	CL1	VIX	ITRXEX	CNH	EUR
DXY	1	0.298	0.203	0.115	0.025	-0.464	0.444	-0.496	-0.137	-0.027	0.141	-0.936
SGD	0.552	-0.403	-0.546	-0.382	-0.136	-0.631	-0.256	-0.571	0.49	0.484	-0.514	-0.365
THB	0.504	0.663	0.74	0.469	0.03	-0.113	0.782	-0.2	-0.558	-0.385	0.691	-0.597
JPY	0.444	0.92	0.899	0.812	0.365	0.26	1	0.167	-0.817	-0.778	0.896	-0.494
TWD	0.362	-0.188	-0.092	-0.402	-0.654	-0.697	-0.052	-0.665	0.303	0.529	-0.182	-0.432
INR	0.336	0.109	0.099	-0.259	-0.51	-0.508	0.098	-0.513	0.088	0.344	0.019	-0.502
USGG10	0.298	1	0.829	0.793	0.355	0.457	0.92	0.391	-0.792	-0.766	0.838	-0.368
PHP	0.294	-0.55	-0.632	-0.721	-0.524	-0.812	-0.504	-0.7	0.634	0.838	-0.708	-0.231
CNY	0.203	0.829	1	0.747	0.366	0.392	0.899	0.26	-0.841	-0.843	0.981	-0.324
CNH	0.141	0.838	0.981	0.777	0.374	0.456	0.896	0.354	-0.835	-0.868	1	-0.267
CAD	0.1	-0.462	-0.672	-0.262	-0.145	-0.223	-0.419	-0.141	0.561	0.384	-0.55	0.134
CCN12M	0.076	-0.631	-0.531	-0.445	-0.299	-0.663	-0.447	-0.564	0.497	0.496	-0.505	0.095
MYR	-0.043	-0.537	-0.71	-0.496	-0.458	-0.49	-0.515	-0.355	0.717	0.655	-0.649	0.158
IDR	-0.07	-0.548	-0.645	-0.582	-0.61	-0.607	-0.544	-0.445	0.621	0.744	-0.707	0.184
NZD	-0.2	0.679	0.854	0.585	0.317	0.613	0.627	0.518	-0.7	-0.752	0.844	-0.009
KRW	-0.255	-0.874	-0.919	-0.708	-0.466	-0.433	-0.872	-0.281	0.825	0.804	-0.89	0.387
AUD	-0.346	0.463	0.659	0.336	0.351	0.511	0.384	0.466	-0.535	-0.553	0.601	0.145
CHF	-0.367	-0.126	-0.292	0.115	0.248	0.338	-0.261	0.391	0.051	-0.122	-0.262	0.543
GBP	-0.482	0.568	0.657	0.621	0.303	0.799	0.48	0.692	-0.558	-0.721	0.729	0.318
EUR	-0.936	-0.368	-0.324	-0.087	0.016	0.402	-0.494	0.473	0.167	0.066	-0.267	1

Source: Bloomberg




	S2	S1	Current	R1	R2
EUR-USD	1.1685	1.1700	1.1749	1.1800	1.1868
GBP-USD	1.2800	1.2808	1.2812	1.2900	1.2938
AUD-USD	0.7800	0.7828	0.7892	0.7900	0.8005
NZD-USD	0.7200	0.7224	0.7240	0.7300	0.7324
USD-CAD	1.2445	1.2500	1.2586	1.2600	1.2778
USD-JPY	108.77	109.00	109.70	110.00	111.29
USD-SGD	1.3544	1.3600	1.3627	1.3669	1.3700
EUR-SGD	1.5915	1.6000	1.6011	1.6100	1.6132
JPY-SGD	1.2310	1.2400	1.2422	1.2448	1.2500
GBP-SGD	1.7401	1.7446	1.7459	1.7500	1.7709
AUD-SGD	1.0687	1.0700	1.0755	1.0800	1.0854
Gold	1249.16	1253.32	1285.10	1296.51	1300.00
Silver	16.51	16.90	16.97	17.00	17.13
Crude	46.87	47.60	47.67	47.70	50.62

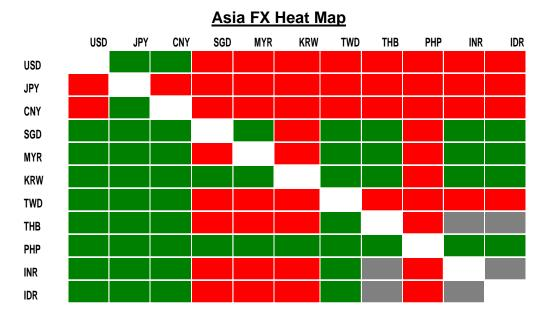


FX performance: 1-month change agst USD

Source: Bloomberg









	Inception		B/S	Currency	Spot	Target St	op/Trailing Stop	Rationale		
			D/3	currency	Зрог	Target St	op/mailing Stop	Kalionale		
	TACTICAL									
1	01-Aug-17		S	USD-JPY	110.18	107.75	111.45	No surprises expected from Fed- speak after the last FOMC		
2	16-Aug-17		S	GBP-USD	1.2888	1.2605	1.3035	Doused hawkish BOE expectations, space for a USD capitulation		
	STRUCTURA	AL.								
3	09-May-17		в	GBP-USD	1.2927	1.3500	1.2535	USD skepticism, UK snap elections, positioning overhang, hawkish		
4	12-Jul-17			Bullish 2M 1X Spot ref: 1.14 Exp: 12/09/17	55; Strikes: 1	.1492, 1.172	ECB transitioning to neutral, Fed wavering			
5	12-Jul-17			Bearish 2M 1 Spot ref: 1.26 Exp: 15/09/17	64;Strikes:1	.2653, 1.241	Hawkish BOC being increasingly priced in			
6	20-Jul-17	ul-17 Bullish 2M 1X1.5 AUD-USD Call Spread Spot ref: 0.7915; Strikes: 0.7909, 0.8111; Exp: 21/09/17; Cost: 0.65%						More positive than expected RBA minutes, supportive data, weak USD		
7	22-Aug-17			Bearish 2M 1 Spot ref: 109. Exp: 20/10/17	31; Strikes: 1	09.00, 106.0		Underwhelming data feed, gradualist Fed, potential negative US political baggage		
	RECENTLY	CLOSED TRAD	E IDEA	S				oo pontitui ougguge		
	Inception	Close	B/S	Currency	Spot		Close	Rationale	P/L (%	
1	13-Jul-17		в	AUD-USD	0.7708		0.7935	Vulnerable USD, improving risk	.2.0	
		03-Aug-17						appetite, supportive China data	+2.8	
2	05-Jun-17	03-Aug-17 03-Aug-17		2M USD-SGD Spot ref: 1.37 Exp: 03/08/17	96; Strikes 1.			appetite, supportive China data Increasingly endemic USD weakness, +ve risk appetite	+2.8	
	05-Jun-17 01-Aug-17	-	в	Spot ref: 1.37	96; Strikes 1.		1.3060	Increasingly endemic USD		
3		03-Aug-17		Spot ref: 1.37 Exp: 03/08/17	96; Strikes 1. ; Cost: 0.24%		1.3060	Increasingly endemic USD weakness, +ve risk appetite Expected trace of hawkishness at	+0.0	
3	01-Aug-17 23-May-17	03-Aug-17 04-Aug-17	В	Spot ref: 1.37 Exp: 03/08/17 GBP-USD	'96; Strikes 1. ; Cost: 0.24% 1.3207			Increasingly endemic USD weakness, +ve risk appetite Expected trace of hawkishness at BOE MPC USD skepticism, sanguine risk	+0.0 -1.1 +6.4	
3 4 5	01-Aug-17 23-May-17	03-Aug-17 04-Aug-17 08-Aug-17	B	Spot ref: 1.37 Exp: 03/08/17 GBP-USD USD-CAD	96; Strikes 1. ; Cost: 0.24% 1.3207 1.3494		1.2667	Increasingly endemic USD weakness, +ve risk appetite Expected trace of hawkishness at BOE MPC USD skepticism, sanguine risk appetite, supported crude Vulnerable USD, implicit inflow for	+0.0 -1.1 +6.4 +0.4	
3 4 5	01-Aug-17 23-May-17 18-Jul-17	03-Aug-17 04-Aug-17 08-Aug-17 14-Aug-17	B S S	Spot ref: 1.37 Exp: 03/08/17 GBP-USD USD-CAD USD-SGD	96; Strikes 1. ; Cost: 0.24% 1.3207 1.3494 1.3671		1.2667 1.3611	Increasingly endemic USD weakness, +ve risk appetite Expected trace of hawkishness at BOE MPC USD skepticism, sanguine risk appetite, supported crude Vulnerable USD, implicit inflow for SGD Draghi's change of stance in late	+0.0	

FX Trade Ideas



This publication is solely for information purposes only and may not be published, circulated, reproduced or distributed in whole or in part to any other person without our prior written consent. This publication should not be construed as an offer or solicitation for the subscription, purchase or sale of the securities/instruments mentioned herein. Any forecast on the economy, stock market, bond market and economic trends of the markets provided is not necessarily indicative of the future or likely performance of the securities/instruments. Whilst the information contained herein has been compiled from sources believed to be reliable and we have taken all reasonable care to ensure that the information contained in this publication is not untrue or misleading at the time of publication, we cannot guarantee and we make no representation as to its accuracy or completeness, and you should not act on it without first independently verifying its contents. The securities/instruments mentioned in this publication may not be suitable for investment by all investors. Any opinion or estimate contained in this report is subject to change without notice. We have not given any consideration to and we have not made any investigation of the investment objectives, financial situation or particular needs of the recipient or any class of persons, and accordingly, no warranty whatsoever is given and no liability whatsoever is accepted for any loss arising whether directly or indirectly as a result of the recipient or any class of persons acting on such information or opinion or estimate. This publication may cover a wide range of topics and is not intended to be a comprehensive study or to provide any recommendation or advice on personal investing or financial planning. Accordingly, they should not be relied on or treated as a substitute for specific advice concerning individual situations. Please seek advice from a financial adviser regarding the suitability of any investment product taking into account your specific investment objectives, financial situation or particular needs before you make a commitment to purchase the investment product. OCBC and/or its related and affiliated corporations may at any time make markets in the securities/instruments mentioned in this publication and together with their respective directors and officers, may have or take positions in the securities/instruments mentioned in this publication and may be engaged in purchasing or selling the same for themselves or their clients, and may also perform or seek to perform broking and other investment or securities-related services for the corporations whose securities are mentioned in this publication as well as other parties generally.



Co.Reg.no.:193200032W